

Technical Research



Volume Reflects Consolidation. KSE100 - 65151 & 233-dema (54974)

Syed Rehan Ali rehan@alfalahclsa.com +92 35645069

> 70,000.00 67093 65300 - 66100 65,000.000 1+++++++++ **60,000**.000 .,...,1 55,000.000 - 50.000.000 45.000.000 1.8B 1 4R 1B 600M 200M

A directionless week as levels continue to toggle around 65300 developing a further minor resistance around 66100. Thus, levels below the peak of 67093 have now developed congestion that ranges from 65300-67093. This now defines the peak level as a key resistance in place and not just a level achieved. But the underlying trend remains intact and further short-term declines would only be part of the sideways trend that has been in play since December with a low at 58758. Inner support currently in sight comes around 63850. The index now requires consecutive volume moves to build above 65300 and 66100 to signal momentum in the making till then the consolidation continues over the shortterm. While price action in numerous stocks has been on a negative divergence, particularly cements, the dissipating nature of volume does not support any downtrend but only a consolidative outlook.

25 March 2024

Pakistan **Technical analysis**

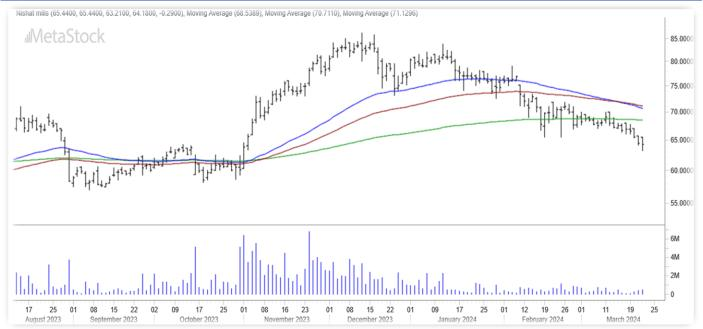
All charts priced as at 22-03-2024

Our technical view on individual stocks may differ from our fundamental recommendations

www.alfalahclsa.com



Nishat Mills Ltd. (NML) - 64.18 & 233-dema (68.54)



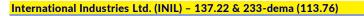
Moving below the 55 & 90-deam's in early February has since kept the stock on a negative divergence. But last week's break below 65.50 has developed a negative crossover of the averages. This development is highlighting downside towards 57. Immediate resistance is seen around 65.50-67.00 with key resistance around 71.

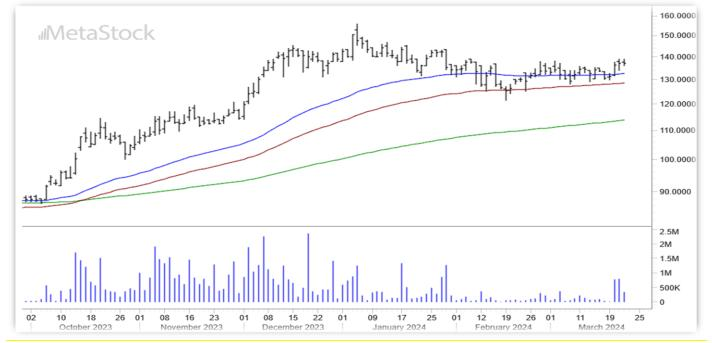




Price now trades below the averages (55 & 90) for the second time since mid-February. Current moves are heading to retest the lows around 57.50-58.50 with shattering low volumes over the last three weeks. This is a corrective decline above the key 233-dema. Key resistance over the short-term is around 66 and is the required area to overcome to build on supportive action.







Among the positively diverged the stock has been trailing its averages (55 & 90) since early February. The last three sessions witnessed increased bouts of volume but still facing immediate resistance around 139. Focus on close above 139 to build on the next upward step towards 155.



The stock is currently consolidating its break above the long-term bearish trend-line that took place four weeks ago. Upside is still looking towards 370-403. Short-term support is seen from 331-326 while close above 348 signals the resumption of this trend-line break.



Analyst Certification

The research analyst(s) involved in the preparation of this report, certifies that (1) the views expressed in this report accurately reflect his/her personal views about all of the subject companies/securities and (2) no part of his/her compensation was, is or will be directly or indirectly related to the specific recommendations or views expressed in this report. Furthermore, it is stated that the research analyst or any of its close relatives do not have a financial interest in the securities of the subject company aggregating more than 1% of the value of the company. Additionally, the research analyst or its close relative have neither served as a director/officer in the past 3years nor received any compensation from the subject company in the past 12 months.

Disclaimer

The report has been prepared by Alfalah CLSA Securities (Pvt.) Ltd (formerly Alfalah Securities (Pvt.) Ltd.) and is for information purpose only. The information and opinions contained herein have been compiled or arrived at based upon information obtained from sources, believed to be reliable and in good faith. Such information has not been independently verified and representation expressed or implied is made as to its accuracy, completeness or correctness. All such information and opinions are subject to change without notice. Descriptions of any company or companies or their securities mentioned herein are not intended to be complete and this document is not, and should not be construed as, an offer, or solicitation of an offer, to buy or sell any securities or other financial instruments.

Research Dissemination Policy

Alfalah CLSA Securities (Pvt.) Ltd (formerly Alfalah Securities (Pvt.) Ltd.) endeavours to make all reasonable efforts to disseminate research to all eligible clients in a timely manner through either physical or electronic distribution such as mail, fax and/or email. Nevertheless, not all clients may receive the material at the same time.

Company Specific Disclosures

Alfalah CLSA Securities (Pvt.) Ltd (formerly Alfalah Securities (Pvt.) Ltd.) or any of its officers and directors does not have a significant financial interest (above 1% of the value of the securities) of the subject company. However, BAFL and IFC, being associates of Alfalah CLSA Securities (Pvt.) Ltd (formerly Alfalah Securities (Pvt.) Ltd.), may trade or have significant financial interest, under normal course of business, in the subject company from time to time. Alfalah CLSA Securities (Pvt.) Ltd (formerly Alfalah Securities (Pvt.) Ltd.) may, to the extent permissible by applicable law or regulation, use the above material, conclusions, research or analysis in which they are based before the material is disseminated to their customers. Alfalah CLSA Securities (Pvt.) Ltd (formerly Alfalah Securities (Pvt.) Ltd.), their respective directors, officers, representatives, employees and/or related persons may have a long or short position in any of the securities or other financial instruments mentioned or issuers described herein at any time and may make a purchase and/or sale, or offer to make a purchase and/or sale of any such securities (Pvt.) Ltd.) may make markets in securities or other financial instruments described in this publication, in securities of issuers described herein or in securities or other securities or other financial instruments described in this publication, in securities (Pvt.) Ltd.) may have recently underwritten/or in the process of underwriting the securities of an issuer mentioned herein. Alfalah CLSA Securities (Pvt.) Ltd. may have recently underwritten/or in the process of underwriting the securities of an issuer mentioned herein. Alfalah CLSA Securities (Pvt.) Ltd. may also have provided/providing advisory services to the issuer mentioned herein.

© Copyright 2021, Alfalah CLSA Securities (Pvt.) Ltd (formerly Alfalah Securities (Pvt.) Ltd.) All rights reserved. This report or any portion hereof may not be reproduced, distributed, published or sent to a third party without prior consent of Alfalah CLSA Securities (Pvt.) Ltd (formerly Alfalah Securities (Pvt.) Ltd.)